



Parents' Meeting Introduction to Read Write Inc.

Read Write Inc. Phonics and Fresh Start

- Children learning to read in YR– Y2
- Older children who need to 'catch up'

Fresh Start – Year 5 and Year 6

Taught in groups based on their stage of reading



Read Write Inc. Phonics daily lessons







Resid Williams	One Chiltren	Daved Within too	Ograf Chiltran	Downstabliness	2001/John ta	Phonics Phonics
Get \	Get W Purple	∑ Get V	Get W Orange	Get W	Get W	
Green	<		₹3	₹3	₹3	⟨3 STITLE
	E cling au decide far fiel 2 Purple fine phase in 5-12 and 6 are decide familie	Single of Colors San	I comp patientes (as find i Broops Stamphonics 1-12 and i are during banks	Budgadede to belitate Saylos 5-8 set to belia base	# ding activities for let let Inchesis 5-12 and harderine form	
<3	₹ 3	⟨フ	⟨ℷ	< </th <th>₹3</th> <th>43</th>	₹3	43
Σ}	☆ .	Σ\$	₹ .	<u>ς</u> > .	<u>τ</u> > .	☆
< </th <th>₹3 🚉</th> <th><</th> <th>₹3 🚉</th> <th>< <tr> ⟨□ ½ </tr></th> <th>< <!--</th--><th>\$ 2 s</th></th>	₹3 🚉	<	₹3 🚉	< <tr> ⟨□ ½ </tr>	< </th <th>\$ 2 s</th>	\$ 2 s
Σ}	Σ\$	Σ\$	Σ\$	\(\) 2000 (1000 (1000))	()	Server derection of by Barth Makin 2





One-to-one tutoring – 'keep up, not catch up!'





Fresh Start Modules: reading and writing







What is phonics?

Sounds

Graphemes



English alphabetic code

- 44 sounds
- 26 letters
- Over 150+ graphemes (letter combinations)


One of the most complex alphabetic codes in the world.



Speed Sounds Set 1 and Set 2

Consonant sounds - stretchy

Consonant sounds – bouncy



Vowel sounds – bouncy

Vowel sounds – stretchy



Vowel sounds – stretchy

	00	00	ar	or	air	ir	ou	oy
١.								, J



Speed Sounds Set 3

Consonant sounds

f	l	m	n	r	S	V	Z	sh	th	ng
ff	ll	mm	nn	rr	SS	ve	ZZ	ti		nk
ph	le	mb	kn	wr	se		S	ci		
					С		se			
					ce					

b bb	c	d dd	J	h	j q	p pp	qu	t tt	w wh	y	ch tch
	ck ch				ge dge						


Vowel sounds

a	е	i	0	u	ay	ee	igh i-e	ow
	ea				ã-e	e-e	i-e	o-e
					ai	y	ie	oa
						ea	i	0
						e	y	

00	00	ar	or	air	ir	ou	oy	ire	ear	ure
û-e			oor	are	ur	ow	oi			
ue			ore		er					
ew			aw							
			au							

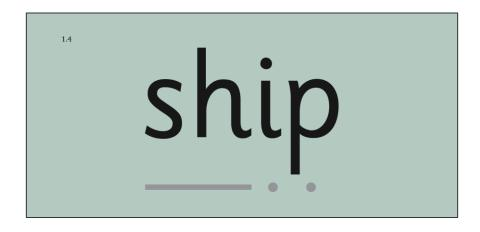


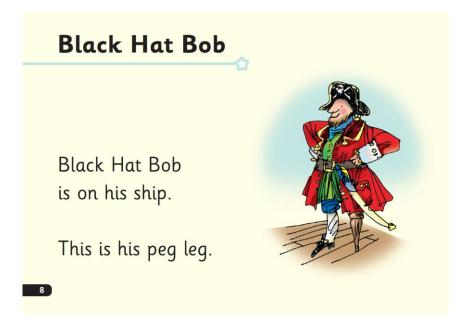
Sounds + blending = reading





'Special Friends', 'Fred Talk', read the word







Red Words

Ι

said

This is Red Hat Rob.



"I will grab that cash box," he said.



Fred





Teach spelling using Fred Fingers





'Three with me, four at home'

Accuracy

Fluency


Comprehension

Read and enjoy at home



After the third read....







Reading at home

^			
where	some	they	was
you	said	to	were
there	are	tall	call
wall*	of	school	any
their	want	watch	what

^{*} Red Word in this book only.

Speedy Green Words the rows, down the columns and in and out of order clearly and quickly.

Ask children to practise reading the words across

27	?
V	, V
	51

got	fish	it
went	and	get
that	in	his
but	got	can




Which books will children bring home?








Book Bag Books

- Extra reading practice at home
- Uniquely matched to the *Read Write Inc.* Phonics Storybooks.
- Reinforce children's learning of phonics at the appropriate level.
- Helps to make even faster progress in reading.





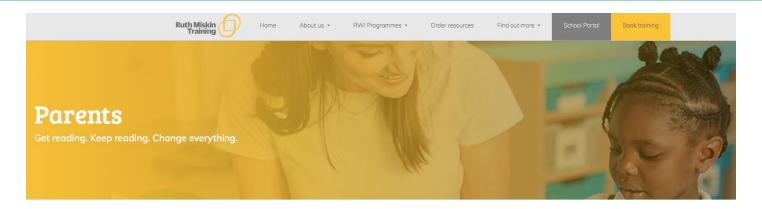








Free Video Tutorials (ruthmiskin.com)




Read Write Inc. Phonics – information for parents

Our films show how we teach children to read and write with Read Write Inc. Phonics.

If your child is in a Read Write Inc. school or if you have bought a parent pack, the films will help you and your child practise together at home.

If you have a question for us, please get in touch via our Facebook and Twitter pages.















What can I do?

- 1. Use pure sounds, not letter names
- 2. Use Fred Talk to read and spell words
- 3. Listen to your child read their Storybook every day
- 4. Read stories to your child every day



Online resources available

Ruth Miskin Parents' Page:

http://www.ruthmiskin.com/en/parents/

Ruth Miskin Facebook:

https://www.facebook.com/miskin.education

Free e-books for home reading:

http://www.oxfordowl.co.uk/Reading/

